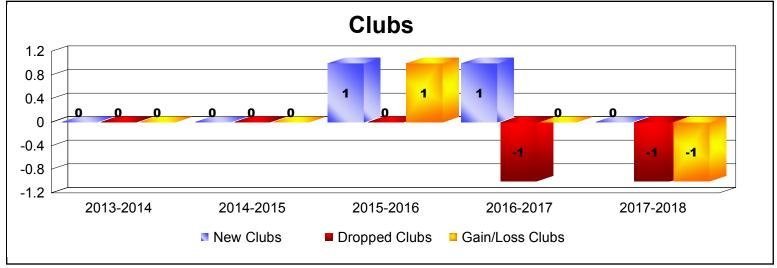
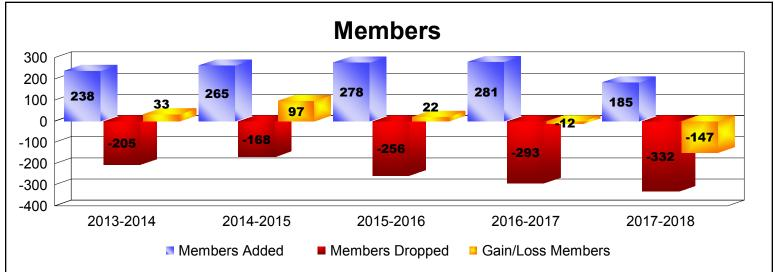
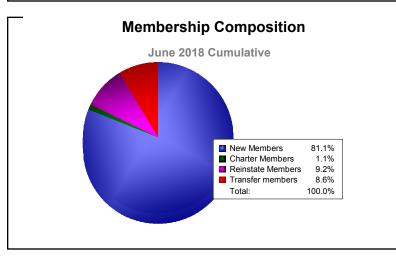
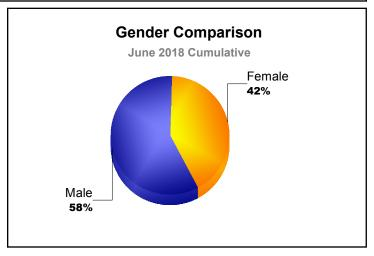
District 50 As of June 2018 Cumulative

Year	New Clubs	Dropped Clubs	Gain/ Loss Clubs	New Members	Charter Members	Reinstate Members	Transfer Members	Total Member Added	Total Members Dropped	Gain/ Loss Members
2013-2014	0	0	0	189	2	8	39	238	-205	33
2014-2015	0	0	0	239	4	9	13	265	-168	97
2015-2016	1	0	1	212	47	11	8	278	-256	22
2016-2017	1	-1	0	214	35	27	5	281	-293	-12
2017-2018	0	-1	-1	150	2	17	16	185	-332	-147
Average	0	0	0	201	18	14	16	249	-251	-1





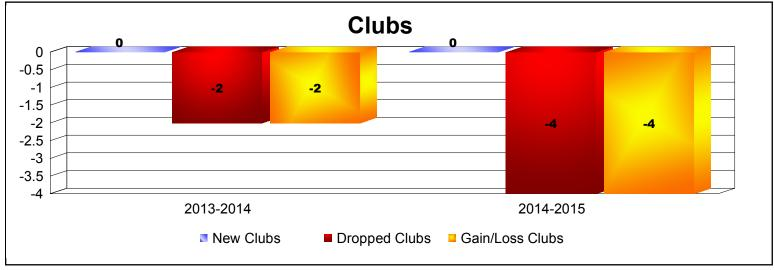


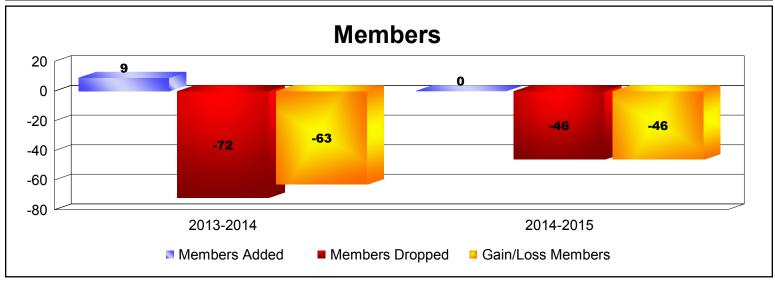


MBR0065 Page 1 of 2 8/27/2018 9:21:35AM

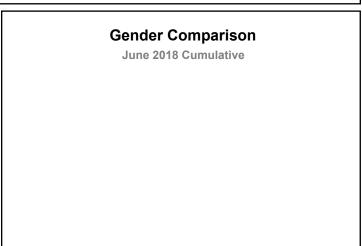
District 50 As of June 2018 Cumulative

Year	New Clubs	Dropped Clubs	Gain/ Loss Clubs	New Members	Charter Members	Reinstate Members	Transfer Members	Total Member Added	Total Members Dropped	Gain/ Loss Members
2013-2014	0	-2	-2	8	1	0	0	9	-72	-63
2014-2015	0	-4	-4	0	0	0	0	0	-46	-46
Average	0	-3	-3	4	1	0	0	5	-59	-55









MBR0065 Page 2 of 2 8/27/2018 9:21:35AM